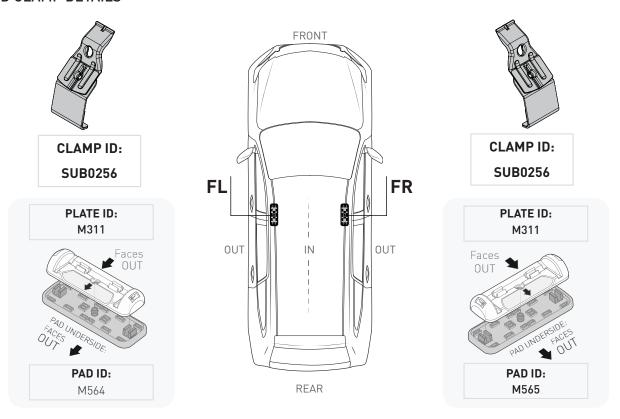


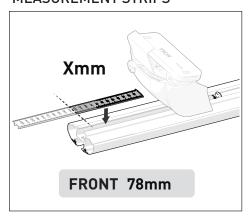
2500 **SPORTZ** SUPPLEMENT SHEET

2500 SPER 12 SUFFLEMENT SHEET				
VEHICLE Mitsubishi Triton Gen 5 MQ/MR Single Cab pickup			КІТ	CROSSBAR
			DK446F	SZ126
RUNNING DATES		15-		
VEHICLE NOTES				
VISIT THE ONLINE CALCULATOR FOR CURRENT SYSTEM LOAD LIMIT DATA	DYNAMIC ROAD LOAD LIMIT (NOTE: DIFFERENT ON AND OFF ROAD CARGO LIMIT) *USE THE VEHICLE MANUFACTURER'S MAXIMUM ROOF ALLOWANCE IF IT IS LOWER THAN THE FIGURE LISTED			
THE REAL PROPERTY OF THE PROPE	LOAD LIMIT	SYSTEM WEIGHT	ON ROAD CARGO LIMIT	OFF ROAD CARGO LIMIT
	_{ир то} 35 kg *	2.5 kg	ок _{UP ТО} 32.5 kg	(ON ROAD CARGO LIMIT / 2) UP TO
	77 lb	6 lb	72 lb	36 lb

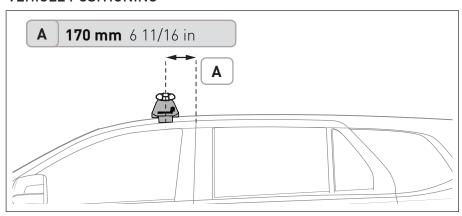
PAD AND CLAMP DETAILS



MEASUREMENT STRIPS



VEHICLE POSITIONING



NOTES FOR DEALERS / FITTERS

Document No: R4601 Issue No: 1 Issue Date: 08-Jan-25