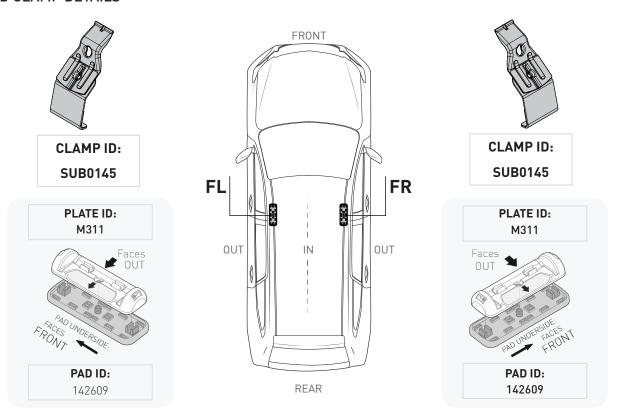


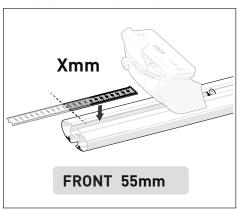
2500 **SPORTZ** SUPPLEMENT SHEET

2500 SPER 12 SUFFLEMENT SHEET				
VEHICLE Ford Ranger PX (T6)/Mazda BT50 single cab			KIT	CROSSBAR
			DK324F	SZ126
RUNNING DATES	2011 - 2022			
VEHICLE NOTES				
VISIT THE ONLINE CALCULATOR FOR CURRENT SYSTEM LOAD LIMIT DATA	DYNAMIC ROAD LOAD LIMIT (NOTE: DIFFERENT ON AND OFF ROAD CARGO LIMIT) *USE THE VEHICLE MANUFACTURER'S MAXIMUM ROOF ALLOWANCE IF IT IS LOWER THAN THE FIGURE LISTED			
	LOAD LIMIT	SYSTEM WEIGHT	ON ROAD CARGO LIMIT	OFF ROAD CARGO LIMIT
	_{ир то} 35 kg *	2.5 kg —	ок _{UP ТО} 32.5 kg	(ON ROAD CARGO LIMIT / 2) UP TO
	77 lb	6 lb	72 lb	36 lb

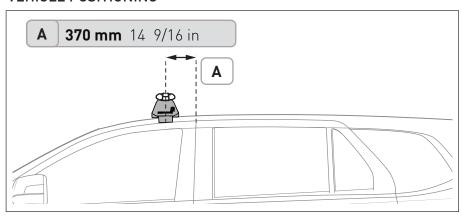
PAD AND CLAMP DETAILS



MEASUREMENT STRIPS



VEHICLE POSITIONING



NOTES FOR DEALERS / FITTERS

Document No: R4491 Issue No: 1 Issue Date: 08-Jan-25