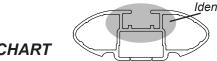
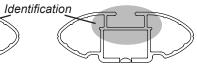


DK169 Rhino-Rack VA, Aero, Euro & HD crossbar instruction









IDENTIFICATION CHART

VA crossbar AERO crossbar EURO

RO crossbar HD crossbar

| | | | | | | | AERU | crossbar EURO crossbar HD crossbar | | | | | | |
|-------------|-------------|-----------------------|---------------------------------|--------------------------------|---|---|----------------------------------|---|--------------------------------|-------------------------------|---|---|----------------------------------|----------------------------------|
| | | | FRONT CROSSBAR | | | | | REAR CROSSBAR | | | | | | |
| | | | V. | | VA | AERO EURO | HD | (Part and a state of the state | | | VA | AERO EURO | HD | |
| Vehicle | Date | Crossbar | Front Right Pad/ Clamp | Front Left Pad/ Clamp | Measurement strip length per side | Measurement strip length per side | Measurement Distance (x) | Foot plate arrow direction | Rear Right Pad/ Clamp | Rear Left Pad/ Clamp | Measurement strip length per side | Measurement strip length per side | Measurement Distance (x) | Foot plate arrow direction |
| Coupe S 200 | 05/ 2007 | 1180mm / 46,29/64" | SUB | M366 SUB0148 192mm | | 137mm | 952mm / 37,31/64" | OUT | M3 SUB | 0257 | 170mm | 115mm | 908mm / 35,3/4" | OUT |
| | on | | Arrow FORWARD | | | | | | Arr FORV | ow VARD | | | | |
| | | | | | | | | | | | | | | |
| | | | | | | | | | | | | | | |
| | | | | | | | | | | ı | | | | |
| | | | | | | | | | | | | | | |
| | | | | | | | | | | | | | | |
| | | | | | | | | | | | | | | |
| | | | | | | | | | | | | | | |
| | | | | | | | | | | | | | | |
| | | | | | | | | | | | | | | |



DK169 Rhino-Rack VA, Aero, Euro & HD crossbar instruction

Measurement A: CENTRE of door jamb to CENTRE arrow of leg foot plate.

Measurement B: CENTRE of Front leg foot plate arrow to CENTRE of Rear leg foot plate arrow.


Carrying capacity: Roof rack is rated to 75kg. Please refer to manufacturers handbook for your vehicles maximum roof load capacity. Always use the lower of the two figures.

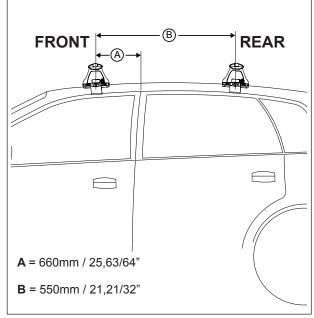
If your vehicle is not listed on this fitting instruction please refer to your countries Rhino-Rack web site for the latest information.

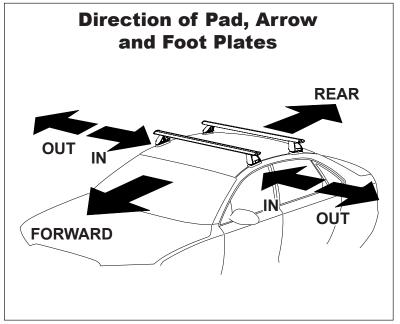
1. Both Front and Rear racks locate within the door span.



2. Front rack shown in position.







| VEHICLE | Date | Measurement A | Measurement B | Load Rating (includes racks 5kg/ 11lbs) | |
|-----------------------|------------|-------------------|-------------------|--|--|
| Nissan Altima Coupe S | 05/2007 on | 660mm / 25,63/64" | 550mm / 21,21/32" | 40kg / 88lbs | |
| | | | | | |
| | | | | | |
| | | | | | |
| | | | | | |
| | | | | | |

Document No. RS436 Issue Date: 20 Dec 2013 Page 2 of 2