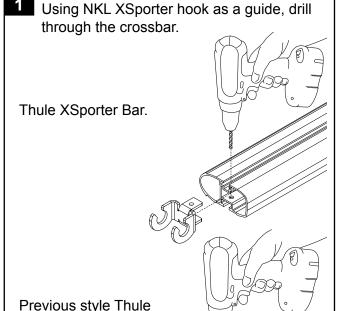


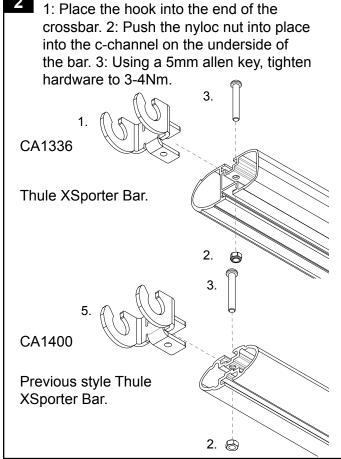
## Rhino Nautic Kayak Loader Thule XSporter Fit NKL-FK4,5 Note: NKL - FK4 and NKL - FK5 sold as separate. Kits are dependent on type of XSporter bar purchased.

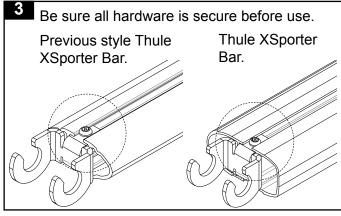
Important: Please read these instructions carefully prior to installation.

Please refer to your fitting instruction to ensure that the roof racks are installed in the correct locations. Check the contents of kit before commencing fitment and report any discrepancies. Place these instructions in the vehicle's glove box after installation is complete.

Parts List NKL - FK4			
1	NKL Hook to suit Thule XSporter Bar	2	CA1336
2	M6x40 Security Screw	2	B085
3	M6 Nyloc Nut	2	N013
Parts List NKL -FK5			
5	NKL Hook to suit previous style Thule XSporter Bar	2	CA1400
2	M6x40 Security Screw	2	B085
3	M6 Nyloc Nut	2	N013
4	Fitting Instruction	1	R482







Issue No: 03

## Note for Dealers and Fitters:

It is your responsibility to ensure these fitting instructions are given to the end user or client.

Rhino-Rack

3 Pike Street, Rydalmere,

XSporter Bar.

NSW 2116, Australia. Document No: R482 (Ph) (02) 9638 4744 Prepared By: Kayle Everett

(Fax) (02) 9638 4822 Authorised By: Chris Murty Issue Date: 18/11/2014

These instructions remain the property of Rhino-Rack Australia Pty Ltd and may not be used or changed for any other purpose than intended.